

SIRINTEL TECHNOLOGIES PRIVATE LIMITED

Address: 2696, Tanvi's, 2nd floor, Mama's Joint Road, 2nd Main 3rd Cross Rd, above Peter England showroom, MCC B Block, Davanagere, Karnataka 577004





MODEL MUST BE CONNECTED TO POWER SUPPLY AND TURNED ON BEFORE DOING THE PROCEDURE

HOTSPOT SETTINGS

STEP 1. Go to mobile hotspot Settings.







SIRINTEL TECHNOLOGIES PRIVATE LIMITED

Address: 2696, Tanvi's, 2nd floor, Mama's Joint Road, 2nd Main 3rd Cross Rd, above Peter England showroom, MCC B Block, Davanagere, Karnataka 577004





STEP 2. Change SSID name to PROJECT and password DEMO2024





Check you have not left any spaces after SSID name and password.

No spaces must be there after adding name and password



SIRINTEL TECHNOLOGIES PRIVATE LIMITED

Address: 2696, Tanvi's, 2nd floor, Mama's Joint Road, 2nd Main 3rd Cross Rd, above Peter England showroom, MCC B Block, Davanagere, Karnataka 577004



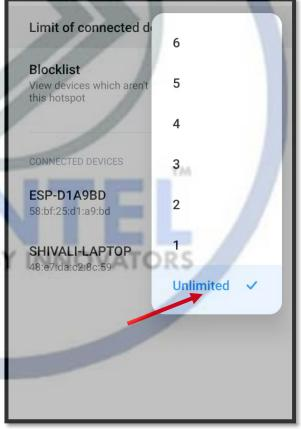


STEP 3. Set Data unlimited or turn off

STEP 3A: Limit of connected devices set number of devices to unlimited or up to 5 or 8.

Limit of connected devices Unlimited \$







SIRINTEL TECHNOLOGIES PRIVATE LIMITED

Address: 2696, Tanvi's, 2nd floor, Mama's Joint Road, 2nd Main 3rd Cross Rd, above Peter England showroom, MCC B Block, Davanagere, Karnataka 577004





STEP 4. Turn of auto shutdown of hotspot.

Turn off hotspot automatically

Turn off hotspot automatically when no devices are connected

STEP 4A. Turn on Hotspot and check your mobile data is also on and its above at least 500mb per day.









SIRINTEL TECHNOLOGIES PRIVATE LIMITED


Address: 2696, Tanvi's, 2nd floor, Mama's Joint Road, 2nd Main 3rd Cross Rd, above Peter England showroom, MCC B Block, Davanagere, Karnataka 577004





STEP 5. Download blynk app from play store

https://play.google.com/store/apps/details?id=cloud.blynk



STEP 6. Login to blynk and use the email and password Using below details (do not sign up, click login)

Email:

Password:



SIRINTEL TECHNOLOGIES PRIVATE LIMITED

Address: 2696, Tanvi's, 2nd floor, Mama's Joint Road, 2nd Main 3rd Cross Rd, above Peter England showroom, MCC B Block, Davanagere, Karnataka 577004





STEP 7. CHECK IF IT'S NOT SHOWING OFFLINE AFTER YOU LOGIN AND DATA IS LIVE.

BELOW IS OFFLINE STATUS MEANS MODEL IS NOT CONNECTED

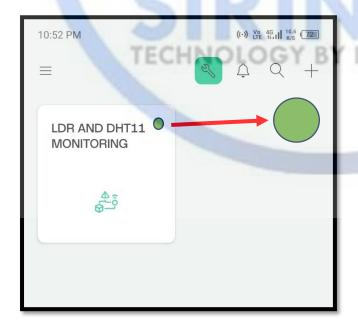




GREY COLOUR MEANS DEVICE IS OFFLINE

BELOW IS ONLINE STATUS MEANS MODEL IS SUCCESSFULLY CONNECTED

TO YOUR MOBILE HOTSPOT INDICATED BY GREENCOLOUR





GREEN COLOUR MEANS DEVICE IS ONLINE



SIRINTEL TECHNOLOGIES PRIVATE LIMITED

Address: 2696, Tanvi's, 2nd floor, Mama's Joint Road, 2nd Main 3rd Cross Rd, above Peter England showroom, MCC B Block, Davanagere, Karnataka 577004



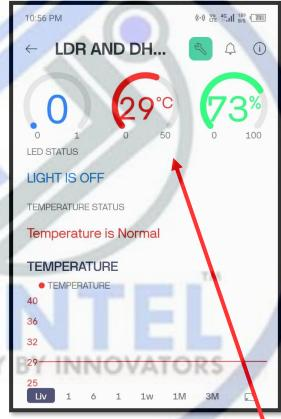


STEP 7A: AFTER LOGIN CLICK ON DASHBOARD TO SEE LIVE DATA.

EXAMPLE:

1. CLICK ON DASHBOARD





2. LIVE DATA VALUES



SIRINTEL TECHNOLOGIES PRIVATE LIMITED

Address: 2696, Tanvi's, 2nd floor, Mama's Joint Road, 2nd Main 3rd Cross Rd, above Peter England showroom, MCC B Block, Davanagere, Karnataka 577004





ANOTHER CONFIRMATION IS THAT, IN YOUR MOBILE HOTSPOT, CHECK CONNECTED DEVICES IT WILL SHOW

ESP-xxxxx (ESP-followed by some values)



STEP 8. If it is not live, Use any other mobile and repeat above procedure all steps again.

STEP 9. Keep changing the Mobile until you get online data in blynk app live.

IF SUCCESSFULLY CONNECTED USE SAME MOBILE THROUGHOUT THE PROJECT DEMO.

VISIT OUR YOUTUBE CHANNEL LINK FOR DEMO VIDEO OR SCAN QR CODE





YOUTUBE LINK

DOWNLOAD HIGH QUALITY MANUAL